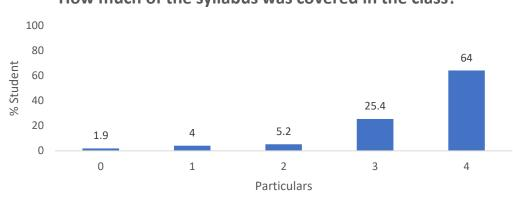
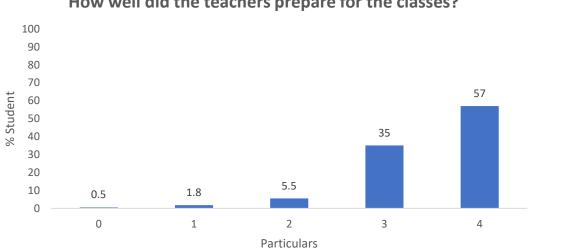


Student Satisfaction Survey: AY 2020-21



How much of the syllabus was covered in the class?

- 4 85 to 100%
- 3 70 to 84%
- 2 55 to 69%
- 1 30 to 54%
- 0 Below 30%

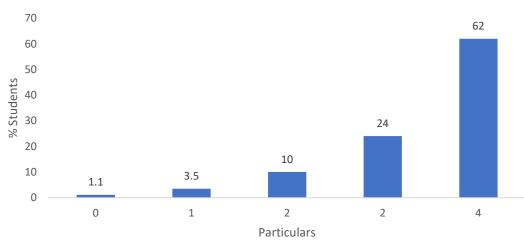


How well did the teachers prepare for the classes?

- 4 Thoroughly
- 3 Satisfactorily
- 2 Poorly
- 1 Indifferently
- 0 Won't teach at all

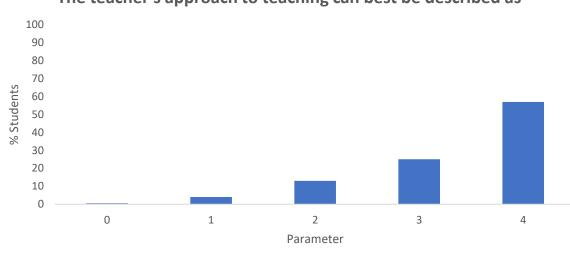






How well were the teachers able to communicate?

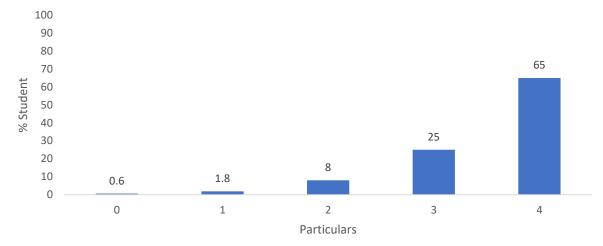
- 4 Always effective
- 3 Sometimes effective
- 2 Just satisfactorily
- 1 Generally ineffective
- 0 Very poor communication



The teacher's approach to teaching can best be described as

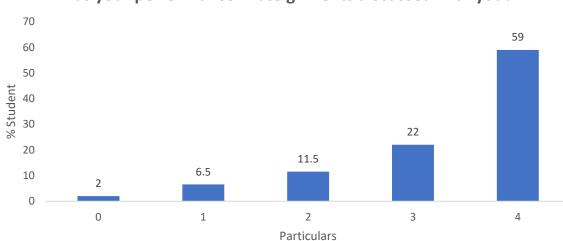
- 4 Excellent
- 3 Very good
- 2 Good
- 1 Fair
- 0 Poor





Fairness of the internal evaluation process by the teachers.

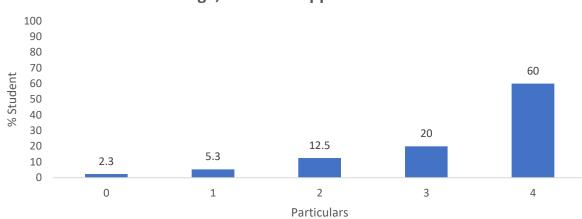
- 4 Always fair
- 3 Usually fair
- 2 Sometimes unfair
- 1 Usually unfair
- 0 Unfair



Was your performance in assignments discussed with you?

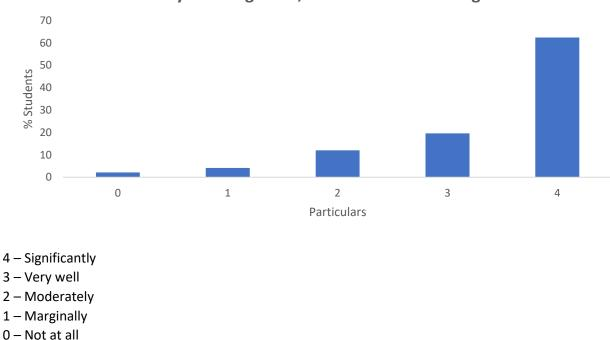
- 4 Every time
- 3 Usually
- 2 Occasionally/Sometimes
- 1 Rarely
- 0 Never





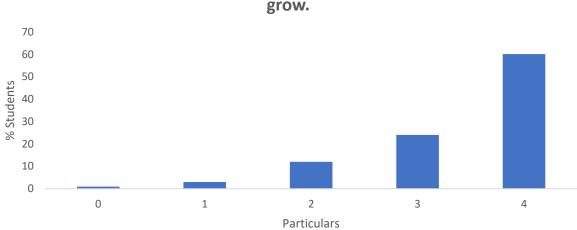
The institute takes active interest in promoting internship, student exchange, field visit opportunities for students.

- 4 Regularly
- 3 Often
- 2 Sometimes
- 1 Rarely
- 0 Never



The teaching and mentoring process in your institution facilitates you in cognitive, social and emotional growth.





The institution provides multiple opportunities to learn and grow.

- 4 Strongly agree
- 3 Agree
- 2 Neutral
- 1 Disagree
- 0 Strongly disagree

100 90 80 71.34 70 % Students 60 50 40 30 17.5 20 7.8 3 10 0.3 0 0 1 2 3 4 Particulars

Teachers inform you about your expected competencies, course outcomes and programme outcomes.

- 4 Every time
- 3 Usually
- 2 Occasionally/Sometimes
- 1 Rarely
- 0 Never

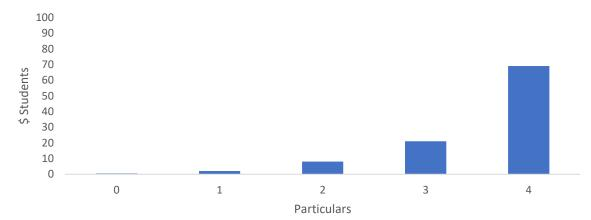




Your mentor does a necessary follow-up with an assigned task to you.

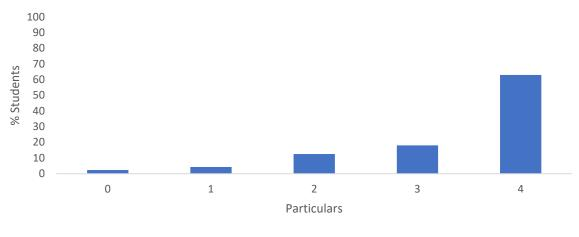
- 4 Every time
- 3 Usually
- 2 Occasionally/Sometimes
- 1 Rarely
- 0 I don't have a mentor

The teachers illustrate the concepts through examples and applications.



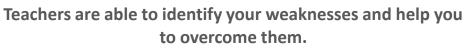
- 4 Every time
- 3 Usually
- 2 Occasionally/Sometimes
- 1 Rarely
- 0 Never

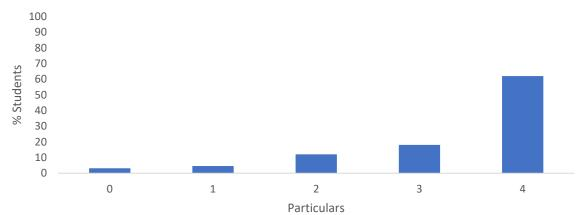




The teachers identify your strengths and encourage you with providing right level of challenges.

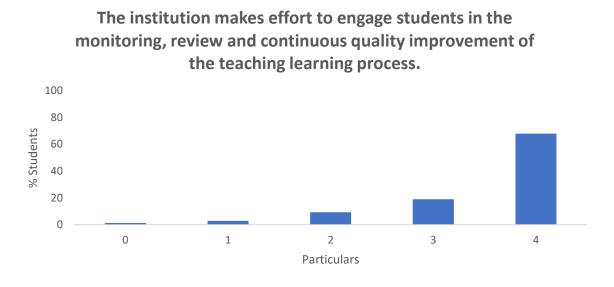
- 4 Fully
- 3 Reasonably
- 2 Partially
- 1 Slightly
- 0 Unable to





- 4 Every time
- 3 Usually
- 2 Occasionally/Sometimes
- 1 Rarely
- 0 Never

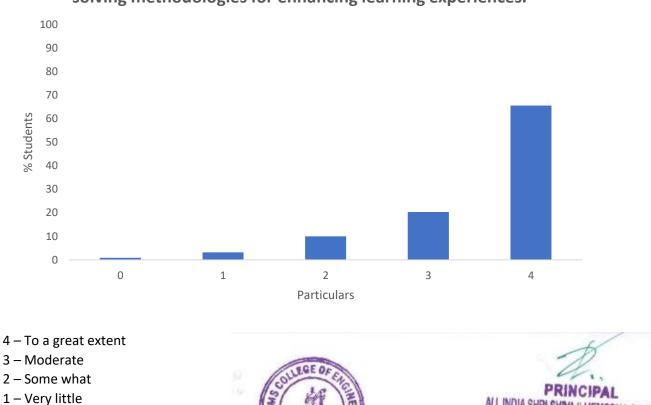




- 4 Strongly agree
- 3 Agree
- 2 Neutral
- 1 Disagree

0 – Not at all

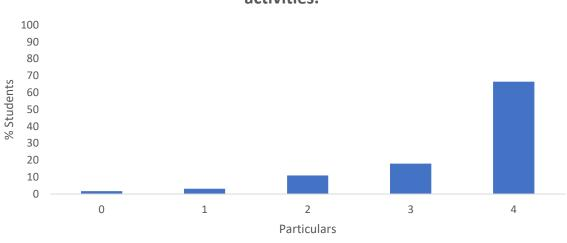
0 – Strongly disagree



ALL INDIA SHRI SHIVAJI MEMORIAL SOCIETY'S

COLLEGE OF ENGINEERING KENNEDY ROAD, PUNE-411 001

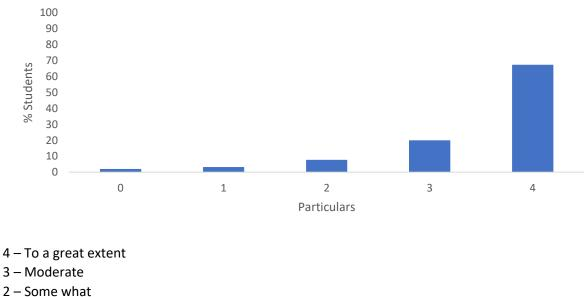
The institute/ teachers use student centric methods, such as experiential learning, participative learning and problem solving methodologies for enhancing learning experiences.



Teachers encourage you to participate in extracurricular activities.

- 4 Strongly agree
- 3 Agree
- 2 Neutral
- 1 Disagree
- 0 Strongly disagree

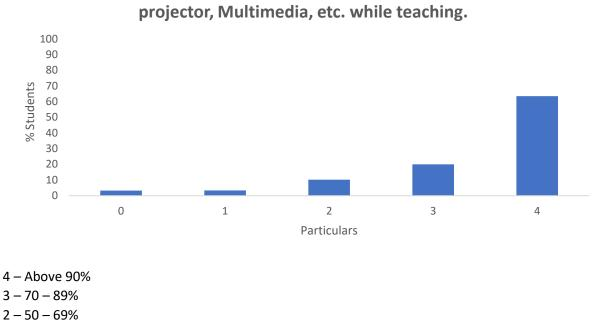
Efforts are made by the institute/ teachers to inculcate soft skills, life skills and employability skills to make you ready for the world of work.



- 1 Very little
- 0 Not at all



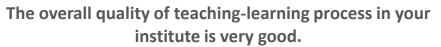
PRINCIPAL ALL INDIA SHRI SHIVAJI MEMORIAL SOCIETY'S COLLEGE OF ENGINEERING KENNEDY ROAD, PUNE-411 001

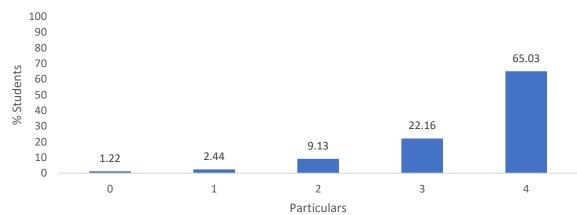


What percentage of teachers use ICT tools such as LCD projector. Multimedia. etc. while teaching.



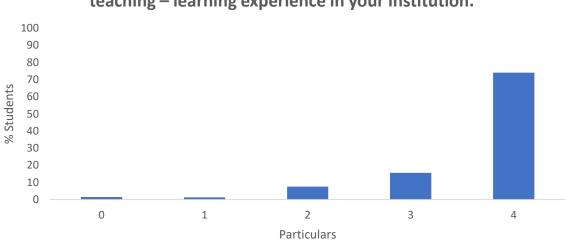
0 – Below 29%





- 4 Strongly agree
- 3 Agree
- 2 Neutral
- 1 Disagree
- 0 Strongly disagree





Give three observation / suggestions to improve the overall teaching – learning experience in your institution.



PRINCIPAL ALL INDIA SHRI SHIVAJI MEMORIAL SOCIETY'S COLLEGE OF ENGINEERING KENNEDY ROAD, PUNE-411 001